

BOARD OF COMMISSIONERS' MEETING

September 26, 2023 @ 9:00AM the HUB

https://us06web.zoom.us/j/89584329356?pwd=Y0dZT1VIdmNkV2JMZ09MRVROalZvQT09

Meeting ID: 895 8432 9356 Passcode: 260559 One tap mobile +12532158782, 89584329356# US (Tacoma)

Mission Statement:

"To strengthen the health and well-being of our community through partnership and trust."

AGENDA

		Page(s)
Call to Order	Nancy Giddings	. 490(0)
Quorum Established	Nancy Giddings	
Review, Amend, Accept Agenda	Nancy Giddings	
Introduction of Board, District Employees and Guests Employee Council Representative	Nancy Giddings	

Items listed under the consent agenda are considered routine board matters and will be approved by a single motion of the Board without separate discussion. If separate discussion is desired, that item will be removed from the consent agenda and placed on the regular business agenda.

 Approval of Consent Agenda Minutes 8.22.23 Board Meeting Resolution 2023 #4 Approval of Warrants Financial Write-Off Report 	ACTION	Nancy Giddings
Executive Session- if applicable		Nancy Giddings
To consider information regarding quality improvement committ §42.30.110(1)(0)	ee	
Open Session -Action, if applicable regarding executive session		Nancy Giddings
Correspondence		Nancy Giddings
Public Comments		Nancy Giddings
EHR Report		Karen Quinnell
Environment of Care/ Safety Update		Adam Volluz

Board of Commissioners 36 Klondike Rd, Republic, WA 99166 P. (509) 775-8242 F. (509) 775-3866

Compliance Report	Spencer Hargett	
CNO Report/ Quality Improvement	Mike Martinoli	8-13
COO Report	Debbie DeCorde	14-20
Medical Staff Report	Richard Garcia, MD	21
CEO/CFO Report	Jennifer Reed	22-30
Old Business Board QI Project Health Foundation Republic Drug Store - Reader board Board Vacancy-Keller Facility Update/Master Plan New Hire Orientation Schedule 0 10/10 - 0 10/25 -	Nancy Giddings	
 Board Representative Reports Finance Quality Improvement Compliance/Risk Management Medical Staff Credentialing Request for Reappointment of Courtesy Privileges for the follow Donald Canaday, MD 	Ron Bacon/Sarah Krausse DiAnne Lundgren Ron Bacon/Sarah Krausse Nancy Giddings/DiAnne Lundg DiAnne Lundgren/Nancy Giddir ing provider:	
EMS	Nancy Giddings	
 New Business Resolution #5 – DEA Settlement 	Nancy Giddings	
Executive Session- if applicable	Nancy Giddings	
To consider information regarding quality improvement committee §42.30.110(1)(0)		

Open Session -Action, if applicable regarding executive session

Adjournment

Board meetings are usually the fourth Tuesday of each month at 10:30 a.m. unless otherwise posted. The Public is encouraged to attend; Handicap access is available.

Nancy Giddings

Nancy Giddings



BOARD OF COMMISSIONERS' MEETING August 22, 2023

CALL TO ORDER: Board Chair Nancy Giddings called the meeting of the Board of Commissioners to order at 10:31 am, on August 22, 2023 in the Curlew Civic Hall and via zoom (audio only).

Commissioners in attendance were Nancy Giddings, Sarah Krausse and DiAnne Lundgren, and Ron Bacon (zoom). Jennifer Reed, CEO/CFO; Debbie DeCorde, COO; Mike Martinoli, CNO; Spencer Hargett, Compliance (zoom); Amber Gangon, Executive Coordinator; Adam Volluz, Facilities Manager; Karen Quinnell, Informaticist (zoom); Cody Davidson, IT; Lacy Sharbono, HR Coordinator (zoom), Dawn Fritts, Nurse Manager (zoom) and James Davidson, IT Manager (zoom) were also present.

GUESTS: Laura Scott of Curlew

QUORUM ESTABLISHED: A guorum was present.

REVIEW, AMEND, ACCEPT AGENDA: A motion was made by Lundgren to amend the agenda to add Board Vacancy to New Business and was seconded by Krausse to amend the agenda as stated. The motion passed unanimously.

INTRODUCTION OF THE BOARD AND GUESTS: No introductions made.

APPROVAL OF CONSENT AGENDA: A motion was made by Lundgren and seconded by Krausse to accept the consent agenda. The motion passed unanimously.

CORRESPONDENCE: Giddings read community correspondence.

PUBLIC COMMENTS: Laurel Scott introduced herself and asked about the schedule in the Curlew clinic and if there would be a provider more than one day a week in the future. She also asked about the provider rotation and if it would be the same physician assigned so that folks were able to establish care again.

EHR REPORT: Quinnell gave her report

ENVIROMENT OF CARE/ SAFETY UPDATE: Volluz gave his report.

COMPLIANCE REPORT: Hargett gave his report.

DEPARTMENT SPOTLIGHT: No department spotlight. The Republic Drug Store will be the next department in September and the Republic Medical Clinic in October.

CNO REPORT: Martinoli gave his CNO Report.

COO: DeCorde gave her COO report.

Giddings called for a break in session at 11:30 am. Open session resumed at 11:40 am.

MEDICAL STAFF REPORT: Dr. Garcia gave his report via PowerPoint slide.

CEO & CFO REPORT: Reed gave her CEO/CFO report.

FINANCIAL REPORT: Reed gave her financial report.

OLD BUSINESS:

- Board QI Project: Nothing to report.
- Health Foundation: Nothing to report.

Board of Commissioners 36 Klondike Rd, Republic, WA 99166 P. (509) 775-8242 F. (509) 775-3866

- **Republic Drug Store-Readerboard:** The proposal has to be brought before the City Counsel and also approved by the City Planner and Building Inspector. The Board is requesting the project move forward.
- Orientation Schedule:
 - o 9/12 Nancy Giddings
 - o 9/27 Sarah Krausse

BOARD REPRESENTATIVE REPORTS:

- Finance: Nothing to report.
- **Quality Improvement:** Nothing to report
- **Compliance/Risk Management**: Proposed new agenda item regarding staff response to internal emergencies.
- *Medical Staff*: Nothing to report.
- Credentialing:
 - A motion was made by Lundgren and was seconded by Krausse to approve the request for reappointment of Active Medical Staff Privileges for Matthew Short, MD. The motion passed unanimously.
 - A motion was made by Lundgren and was seconded by Krausse to approve the request for reappointment of Active Medical Staff Privileges for Patty Short, MD. The motion passed unanimously.
 - A motion was made by Lundgren and was seconded by Krausse to approve the request for reappointment by proxy of Courtesy Medical Staff Privileges for the following Integra Provider/s: Mark Alder, MD; Stephanie Simonson, MD; James Eaton, MD; and Patrick Cox, MD. The motion passed unanimously.
- **EMS:** Architect has been hired and they are making progress.

NEW BUSINESS:

- **Facility Update/Master Plan:** First pre-application meeting with USDA went well. Received approval to move forward. Next step is a short financial feasibility study.
- **Board Vacancy:** Haven't received official letter of intent from John Stensgard. The Board would like to open up the application process and advertise for submissions.

EXECUTIVE SESSION: Executive Session was called at 12:30 pm regarding RCW §42.30.110(o), Quality Improvement Committee, FCPHD CEO, COO and CNO were asked to join the executive session. The Board requested 10 minutes.

OPEN SESSION: Resumed at 12:40 pm. No action was taken.

EXECUTIVE SESSION: Executive Session was called at 12:45 pm regarding RCW §42.30.110(1)(g), Performance of a Public employee, FCPHD CEO was asked to join the executive session. The Board requested 30 minutes.

OPEN SESSION: Resumed at 1:15. No action was taken.

ADJOURNMENT: As there was no further business, the meeting was adjourned at 1:16 pm.

Nancy Giddings, Chair

Date

DiAnne Lundgren, Secretary

Date

Amber Gangon, Recording Secretary Date



RESOLUTION 2023 #4

A RESOLUTION OF THE FERRY COUNTY HEALTH BOARD OF COMMISSIONERS, REPUBLIC WASHINGTON, AUTHORIZING THE DISPOSAL OF SURPLUS SMALL EQUIPMENT AND SUPPLIES.

WHEREAS, the District purchased and/or was donated several pieces of small equipment and supplies several years ago for multiple uses in different departments.

WHEREAS, the small equipment and supplies listed on attached Exhibit A are no longer in use and are in poor shape or obsolete,

WHEREAS, Exhibit A list of items are no longer necessary for the District's use and it would be an inefficient use of resources to move or continue to store them,

THEREFORE, the Ferry County Health Commissioners hereby resolve the aforementioned small equipment and supplies listed on Exhibit A shall be deemed surplus and disposed of by the District Policy, at the discretion of the Plant Manager.

RESOLVED, this 26th day of September 2023.

APPROVED at regular meeting of the Commissioners of Ferry County Health, Republic, Washington, this 26th day of September 2023.

Nancy Giddings, Chair	Date	Ronald Bacon, Vice Chair	Date
DiAnne Lundgren, Secretary	Date	Sarah Krausse, Commissioner	Date

Asset Disposal Sheet (Quarterly Report) Disposal of Surplus Property other than Real Estate (Policy 25.01.001 - Exhibit A) For 3rd Quarter, 2023

DATE OF ACQUISITION	DESCRIPTION (Model/Serial #/ Quantity/Current Location)	REASON FOR DISPOSAL	DISPOSITION PROCESS	PROCESS	DISPOSAL TIMELIN	rimeline
	ADC Dryer 874050	Non-working/parts removed	Recycle		ASAP	
	Koch sound proof booth 934-07001	No Used	Recycle, 2002, 2007		ASAP	
				a faaraa daga daga ay saad		
			전 문화 상 모르 신다.	Area - Provensia - Area		

APPROVED BY:

Facilities Mgr	
Date:	
1	

CFO/CEO Date:

Date:

BOD

Resolution 2023 #4

Date Approved by BOC: 9/26/2023

.

Board Report

September 26, 2023



CNO Report

Mike Martinoli

September 26, 2023



CNO

➢ Follow-up

- **PHAB**—state NAC skills evaluator updates
- **RN**—NOC shift updates
- Education: Recent simulation days—teamwork and stewardship moment
 - Scenario based education
 - Feedback from nursing staff
- **Communication:** Endoscopy RN and Care Coordinator work phones



CNO

Coming-up—community engagement

• Republic High School

Running Start program and connection to NAC Class

• Breast Cancer Awareness Month

- Partnership with Kinross
- Screening access-->3D mammography van in Ferry County



Vaccinations in Ferry County, Washington

	People Vaccinated	At Least One Dose	Completed Primary Series	Updated (Bivalent) Booster Dose
	Total	4,915	4,482	1,126
CNU	% of Total Population	64.4%	58.8%	14.8%
	Population ≥ 5 Years of Age	4,910	4,478	1,126
Need to Know	% of Population ≥ 5 Years of Age	67.4%	61,4%	15.4%
	Population ≥ 12 Years of Age	4,753	4,344	1,111
County Covid-19 vaccination data:	% of Population ≥ 12 Years of Age	69.9%	63.9%	16.3%
	Population ≥ 18 Years of Age	4,442	4,076	1,077
	% of Population ≥ 18 Years of Age	69.7%	64%	16.9%
	Population ≥ 65 Years of Age	1,694	1,594	651
	% of Population ≥ 65 Years of Age	78.6%	74%	30.2%

PCR screenings Pre-Admission

- Nurse phone notification and consultation after lab diagnosis
- Collaboration with NETCHD to distribute pulse oximeters
- EH RN--Detailed consultation for staff illness and return to work guidance
- RSV Education at Med Staff meeting



https://covid.cdc.gov/covid-data-tracker/#county-view?list_select_state=all_states&list_select_county=all_counties&data-type=Vaccinations

CNO

Nursing Volume Data: August 2023

Roundtable & Questions

Availability remains for one male and one female NSS admission.

FINANCE DASHBOARD Ferry County Public Hospital District #1 August 31, 2023

Inpatient and Emergency Department		Jan	Feb	Mar	Apr	May	Jun	Jul	Aug	YTD	YTD Target	2022
Acute Care Patient Days		10	17.00	20.00	28.00	11.00	13.00	29.00	24.00	14	2 80	226
OBS Patients	0	7.78	6.00	-	-	-	-	-	3.00	1	7 24	68
Skilled Swingbed patient days	\bigcirc	117.00	88.00	119.00	116.00	113.00	116.00	122.00	129.00	92	0 960	605
Average SSB Census		3.77	3.14	3.84	3.87	3.65	3.87	3.94	4.16		4 4	2
Admissions	0	4.00	3.00	8.00	9.00	4.00	2.00	10.00	5.00	4	5 48	67
Average Length of Stay		2.50	5.67	2.50	3.11	2.75	6.50	2.90	4.80		4 2	1
ED Visits		152.00	148.00	210.00	184.00	215.00	201.00	219.00	214.00	154	3 1472	1471
Same Day Surgery	0	5.00	11.00	11.00	13.00	15.00	19.00	12.00	18.00	10	4 192	158
Outpatient Procedures		-	64.00	78.00	56.00	66.00	93.00	101.00	98.00	55	6 1	188

Key	
	Meets or exceeds budget/target
0	Does not meet budget/target expectations by 5% or less
•	Does not meet budget/target expectations by greater than 5%

Hospital RN Outpatient/Wound Care Visits: 69 patientsED to Admission: 7 patientsED Transfers: 16 patients

Future KPI Reporting will include:

- OP Wound Care
- Left AMA
- ED Admit to Triage Average



QI Committee Report

>Upcoming:

- Infection Prevention RN to attend WSHA Rural DELTA Quality Day 09/25/23
- Initiating QIC charter

Results from WSHA rural quality listening session:

Suggestions for WSHA

- support for compliance with all regulations -- organized list, new law support, what am I missing?
- · visibility of the great work that rural hospitals do
- help with transfers to higher levels of care (regulatory challenges, etc.)
- support/training for nurse leaders
- · support for building projects (regulatory, advocacy)
- · funding for pilot innovations (tele-sitting, etc.)
- · email summary of grant opportunities would be helpful
- · hear from each other on operationalizing new nurse staffing requirements



COO Report

Debbie DeCorde

September 26, 2023



COO

Follow-up

Ratified Contract Bargaining Agreement; Aug. 30, 2023
 * HR met with Managers with contracted employees and clinic staff to review contract

• Republic Drug Store

- Mark Critchlow new Pharmacist starts on September 27
- Staffing updates with RDS and Hospital Pharmacy

• Republic Medical Clinic

- Locums Tenens
- Letter to all patients regarding staffing updates and provider staffing level update
- ED referral protocol updated



COO

Coming Up

► Republic Medical Clinic

Flu clinics and latest COVID vaccine information

Submitted paperwork to DOH – Vaccines for Adults IIS program

Department of Health's new Fruit and Vegetable program

Provider Recruiting updates

Rehabilitation Department

Referral increasing, Physical Therapist Rob Gorycki returns October through February

≻ Republic Drug Store

Pharmacy Technician program progress and future planning

Cancer awareness month and Kinross partnership



COO

Need to Know

Assisted Living Facility (ALF)

Staffing model update

• Laboratory

- * New Chemistry Analyzer is implemented and performing well, improved communication
- * National Blood Shortage everything is needed, Type O is in the highest demand

• Welcome (Thanks Human Resources!)

- Dezirate Sanche
- Carletta Hughes
- Brandon Gerken
- Kristine Carlson
- Amanda Rose Knight
- Vicky Richmond
- 💠 Darra Large





COO - Dashboard

FINANCE DASHBOARD Ferry County Public Hospital District #1 August 31, 2023

Outpatient and Ancillary Services		Jan	Feb	Mar	Apr	May	Jun	Jul	Aug	YTD	YTD Target	2022
11 Republic Clinic #Visits	0	796	580	916	681	830	762	740	806	6,111	7,320	6,663
12 Physical Therapy Visits	0	506	476	553	550	539	574	418	497	4,113	4,400	2,756
13 Imaging Exams		321	320	406	388	432	451	454	475	3,247	2,800	2,991
14 Lab # Billable Tests	•	2628	1929	2902	2525	2896	2839	2912	2972	21,603	18,144	22,782
15 Drugstore Prescriptions Filled		4526	4223	4856	4315	4842	4537	4446	4741	36,486	35,333	57,685

Key

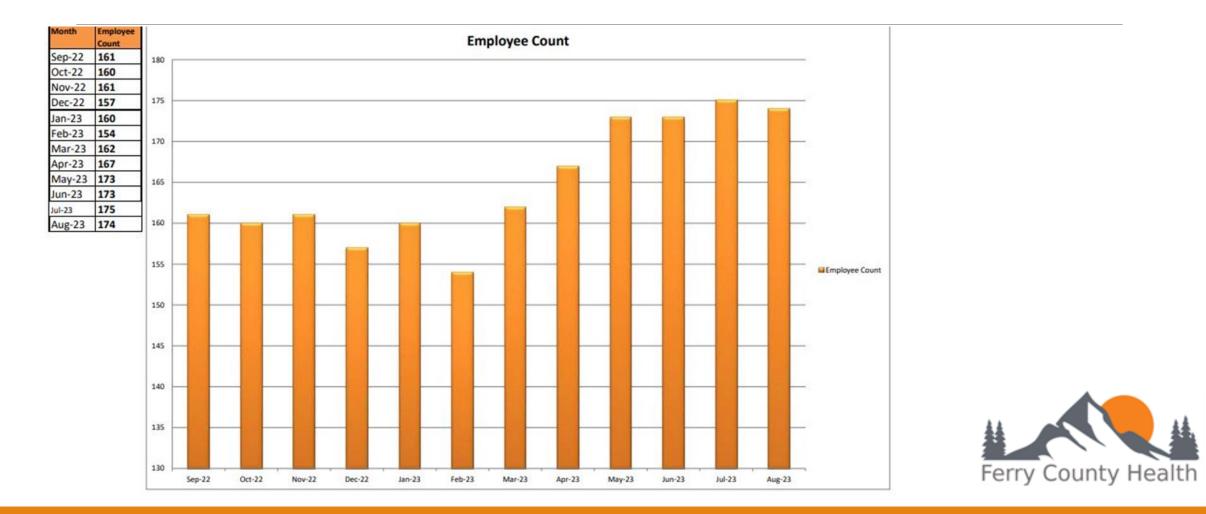
 \bigcirc

\bigcirc	Meets or exceeds budget/target
\bigcirc	Does not meet budget/target expectations by 5% or less

Does not meet budget/target expectations by greater than 5%



COO – Headcount Report



COO – Turnover Report YTD







*



Medical Staff Report

- Transfers are still difficult with Sacred Heart and others with no beds. (See CEO report on capacity issues)
- Core Providers doing a walk-through next week to work on hospital and ER protocols and flow.
- Schedule and equipment work session weekend of the 29th in Nelson with all block providers.
- Meditech
 - Meditech still with challenges. Goal is to gather a list of priorities and dedicate some time.
 - Looking forward to working with billing to see overview of charge capture
 - Fine tuning and building order sets still ongoing.

Dr. Garcia September 26, 2023



CEO/CFO Report

Quality/Safety: by constantly holding ourselves to a higher standard.
Integrity: through honesty and respect.
Compassion: by providing a nurturing and caring environment
Stewardship: by utilizing our resources to their highest and best purpose.
Teamwork: by working together in a culture that promotes excellence.

Jennifer Reed September 26, 2023



Follow-up

Follow-up

- DEA Memorandum
- Mobile Integrated Health Unit update. Still waiting on equipment and vehicle.
- Update on Provider Engagement. Matt Johnson and Melissa have both signed contracts, we have hired a PA for walk-in traffic only which should free up other providers to build/solidify their panels.
- The Charity Care pronouncement I have been discussing has occurred. DOH has said explicitly that no geographic boundaries can be implemented in charity care policy. Ours does not but this COULD impact our charity care in the future as international patients are also included in this. (statement attached)
- Generator discussion





Coming Up

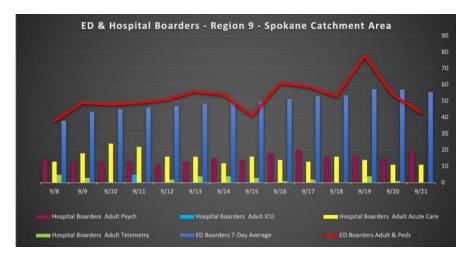
Need to Know

- Capacity issues across state (See attached statistics)
- Legislation

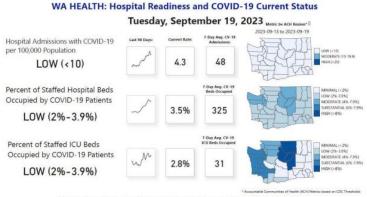




Eastern Washington Capacity at a glance



WA Health Hospital Readiness and COVID-19 Current Status (As of 9/19/23):



FOR INTERNAL USE ONLY - DO NOT DISTRIBUTE OUTSIDE OF LOCAL HEALTH OR GOVERNMENT ENTITIES



CEO/CFO-Financials

Income Statement and Balance Sheets (Includes restated YTD June)

Key Performance Metrics



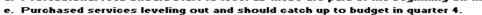
Ferry County Public Hospital District No. 1 doing business as

Ferry County Health

Combined Income Statement: Hospital, Klondike Hills and Republic Drug Store

Year to Date August 31, 2023

	MTD	Budget	Variance			YTD		YTD Budget		Variance
				Operating revenue:						
	2,782,897 \$	2,466,428 \$	316,469	Gross patient service revenue	s	19,214,989	\$	19,731,419	\$	(516,430
				Contractual allowances and provisions for uncollectible						
	(750,224)	(813,321)	63,097	accounts		(6,778,953)		(6,506,568)		(272,385
	2,032,673	1,653,102	379,571	Patient service revenue - (Net contractual allowances)		12,436,035		13,224,851		(788,816
	310,210	239,919	70,291	Drug Store gross revenue		2,261,816		1,919,349		342,46
	95,348	54,062	41,286	Other operating revenue	1	758,127		432,486		325,64
	27%	33×			L	35%		33×		
	2,438,231 \$	1,947,083 \$	491,148	Total operating revenue	\$	15,455,978	\$	15,576,686	\$	(120,70
		005.054	(4.40.000)	Operating expenses:				7 470 050		15 44 35
	1,044,347	896,254	(148,093)	-		7,711,418		7,170,050		(541,36
	192,910	214,815	21,905	Employee benefits	•	1,619,275		1,718,508		99,23
	203,949	60,366	(143,583)			696,271		482,933		(213,33
	362,325	289,477	(72,848)		•	2,285,233		2,315,849		30,61
	34,916	24,316	(10,600)			194,970		194,539		(43
	243,396	128,350	(115,046)			1,249,065		1,026,807		(222,25
	23,350	13,945	(9,405)			86,883		111,558		24,67
	38,412	51,621	13,209	Other		378,341		412,950		34,60
	23,349	20,800	(2,549)		1	177,052		166,400		(10,65
	82,446	81,823	(623)	Depreciation	-	657,490		654,575		(2,91
_	2,249,400 \$	1,781,767 \$	(467,633)	Total operating expenses	\$	15,055,999	\$	14,254,169	\$	(801,83
	188.830 S	165,316 S	23.514	Gain (loss) from operations	s	399.979	s	1,322,517	s	(922,53
	100,000 0	100,010 0	20,014	Nonoperating revenues (expenses):	1	222,272	~	2,522,521	-	(522,55
	30,415	34,337	(3,922)			260,770		274,691		(13,92
	(2,613)	(2,119)	(494)			(23,953)		(16,956)		(6,99
				Interest expense		3,289		(3,28
	23,312	-	23,312	Other	•	164,446		-		164,44
	,		,							,
	60,704	32,218	28,486	Total nonoperating revenues (expenses) - Net		404,552		257,735		146,81
	239,944 \$	197.534 S	42.410	Increase (decrease) in net position	s	804,531	s	1,580,252	٩	(775,72
-	9%	8%	42,410	increase (decrease) in net position	÷	4%	2	8%	2	(113,12
,	es to Financial					470		0,0		
		d better than bu	4							





Ferry County Public Hospital District No. 1 doing business as Ferry County Health

Balance Sheet (Combined Statement of Net Position: Hospital, Klondike Hills and Republic Drug Store) Year to Date August 31, 2023



Assets August July Variance Assets Current assets: Cash and cash equivalents S 4,204,555 S 3,459,317 S 7,455,238 Gash and cash equivalents S 4,204,555 S 3,459,317 S 7,455,238 Gross AR 10,471,948 10,724,626 (252,678) 193,458 Patient AR - Net S 6,380,562 S 6,439,792 S (59,220) Data and third-party payor settlements 123,697 126,163 (2,466) 18322 Other 41,377 7,5,487 (34,110) Inventories 174,530 192,996 (18,466) Total current assets S 114,71,559 S 10,882,751 S 622,808 Construction in Progress 5 5,654,934 S 6,639,843 5 7,74999 Corset Lapital assets 5 18,036,493 S 17,4909 10,286 10,286 Corset Liabilities: 2 328,720 36,617 292,103		YTD Balances						
Assers District Current assets: Current assets: Cash and cash equivalents S 4,204,555 S 3,459,317 S 745,238 Receivables: Gross AR 10,471,948 10,724,626 (252,678) Contractual allowance (4,091,386) (4,284,844) 193,458 Patient AR-Net S 6,380,562 S 6,439,782 S (59,220) Taxes Levy 123,697 126,163 (2,466) 18,332 Prepaid expenses 174,530 192,996 (18,466) 18,332 Prepaid expenses 174,530 192,996 (18,466) 18,332 Capital assets: - - - - - Nondepreciable capital assets 174,530 192,996 (18,466) 5,941,094 6,020,253 (79,159) Construction in Progress 5 5,649,34 5 6,639,493 5 17,478,594 5 57,899 Libbilities - - - - - <		August					Variance	
Cash and cash equivalents S 4,204,555 S 3,459,317 S 745,238 Receivables: Gross AR Contractual allowance 10,471,948 10,724,626 (252,678) Patient AR. Net 5 6,380,562 5 6,380,782 5 (5,920) Taxes Levy 123,697 126,163 (2,466) (2,466) Other 41,377 75,487 (34,110) Inventories 174,530 192,996 (18,466) Prepaid expenses 174,530 192,996 (18,466) Total current assets 11,471,559 10,838,751 632,808 Capital assets: 47,282 47,282 - Nondepreciable capital assets - Net of accumulated depreciation 5,941,094 6,020,253 (79,159) Construction in Progress 5 5,654,934 5 6,572,308 4,250 Total capital assets \$ 18,036,493 \$ 7,49,091 5 Construction in Progress \$ 5,656,4934 5 6,53,786 110,286 <td< td=""><td>Assets</td><td></td><td>105031</td><td></td><td>2017</td><td></td><td></td></td<>	Assets		105031		2017			
Receivables: 10,471,948 10,724,626 (252,678) Gross AR (4,091,386) (4,284,844) 193,458 Patient AR-Net 5 6,380,562 5 6,439,782 5 (59,220) Taxes Levy 123,697 126,163 (2,466) Estimated third-party payor settlements 11,377 75,487 (34,110) Inventories 41,377 75,487 (34,110) Inventories 5 11,471,559 5 10,838,751 5 632,808 Capital assets: 5 11,471,559 5 10,838,751 5 632,808 Construction in Progress 47,282 47,282 - - Depreciable capital assets 5 6,649,343 5 (74,909) Total capital assets 5 5,6,64,934 5 6,639,843 5 (74,909) Total capital assets 5 18,036,493 5 17,478,594 5 557,899 L'abilities 328,720 36,617 292,103 734,072 623,786 110,286 Other Current Liabilities 5	Current assets:							
Gross AR Contractual allowance 10,471,948 10,724,626 (252,678) Contractual allowance (4,091,386) (4,284,844) 193,458 Patient AR - Net 5 6,380,562 5 6,439,782 5 (59,220) Taxes Levy 123,697 126,163 (2,466) 123,697 126,163 (2,466) Other 41,377 75,487 (34,110) 183,425 183,425 184,466) Total current assets 5 11,471,559 5 10,838,751 5 632,800 Capital assets: 174,530 192,996 (18,466) 5 5,941,094 6,02,253 (79,159) Construction in Progress 5 5,564,934 5 6,639,843 5 (74,909) Total capital assets 5 18,036,493 5 17,478,594 5 557,899 Liabilities and Net Position 2 2 - - - - Current liabilities 5 1,80,36,493 5 17,478,594 5 57,909 <td>Cash and cash equivalents</td> <td>\$</td> <td>4,204,555</td> <td>\$</td> <td>3,459,317</td> <td>s</td> <td>745,238</td>	Cash and cash equivalents	\$	4,204,555	\$	3,459,317	s	745,238	
Contractual allowance (4,091,386) (4,284,844) 193,458 Patient AR - Net 5 6,380,562 5 6,439,782 5 (5,920) Taxes Levy 123,697 126,163 (2,466) (2,466) Estimated third-party payor settlements 1 1 1 (2,466) Other 11,377 7,5,487 (34,110) Inventories 546,838 545,006 1,832 Prepaid expenses 174,559 5 10,838,751 5 632,808 Copical assets: 5 11,471,559 5 10,838,751 5 632,808 Copical assets: 47,282 47,282 47,282 - Depreciable capital assets 5 6,564,934 5 6,639,843 5 (74,909) Total capital assets 5 6,564,934 5 6,639,843 5 (74,909) Total capital assets 5 6,564,934 5 6,639,843 5 (74,909) Total capital assets 5 18,	Receivables:							
Patient AR - Net 5 6,380,562 5 6,439,782 5 (59,220) Taxes Levy 123,697 126,163 (2,466) Other 41,377 75,487 (34,110) Inventories 546,838 545,006 1,832 Prepaid expenses 174,530 192,996 (18,466) Total current assets 5 11,471,559 5 0.838,751 5 62,808 Capital assets 47,282 47,282 47,282 - - - Nondepreciable capital assets 5 6,64,934 5 6,639,843 5 (74,909) Construction in Progress 5 18,036,493 5 17,478,594 5 57,893 Total capital assets 5 6,64,934 5 6,639,843 5 (74,909) Liabilities 5 18,036,493 5 17,478,594 5 57,899 Labilities 5 1,846,077 5 1,515,078 110,286 10,286 Other Current liabilities 5 1,846,077 5 1,515,063 (58) <td>Gross AR</td> <td></td> <td>10,471,948</td> <td></td> <td>10,724,626</td> <td></td> <td>(252,678)</td>	Gross AR		10,471,948		10,724,626		(252,678)	
Taxes Levy 123,697 126,163 (2,466) Estimated third-party payor settlements 123,697 126,163 (2,466) Other 11,377 75,487 (34,110) Inventories 546,838 545,006 1,832 Prepaid expenses 174,550 192,996 (18,466) Total current assets 5 11,471,559 5 10,838,751 5 632,808 Capital assets: - - - - - - - Nondepreciable capital assets 5 5,941,094 6,020,253 (79,159) -	Contractual allowance		(4,091,386)		(4,284,844)		193,458	
Estimated third-party payor settlements 41,377 75,487 (34,110) Other 41,377 75,487 (34,110) Inventories 174,530 192,996 (18,466) Prepaid expenses 174,530 192,996 (18,466) Capital assets 5 11,471,559 5 632,808 Nondepreciable capital assets 47,282 47,282 - Nondepreciable capital assets 5,941,094 6,020,253 (79,159) Construction in Progress 5 6,564,934 5 6,639,843 5 (74,909) TOTAL ASSETS 18,036,493 5 17,478,94 5 557,899 Labilities 328,720 36,617 292,103 - Payroll and related expenses 734,072 623,786 110,286 - Other Current liabilities 5 1,515,078 1,515,663 (585) (585) Capital lease obligations - Less current portion (5,250) (1,147) (4,103) - Total current liabilities 5 <	Patient AR - Net	\$	6,380,562	\$	6,439,782	\$	(59,220)	
Other 41,377 75,487 (34,110) Inventories 546,838 545,006 1,832 Prepaid expenses 174,530 192,996 (18,466) Total current assets \$ 11,471,559 \$ 10,838,751 \$ 632,808 Capital assets: 47,282 47,282 - Depreciable capital assets - Net of accumulated depreciation 5,941,094 6,020,253 (79,159) Construction in Progress 5 6,639,843 \$ (74,909) 576,558 572,308 4,250 Total capital assets \$ 18,036,493 \$ 17,478,594 \$ 557,899 1////////////////////////////////////	Taxes Levy		123,697		126,163		(2,466)	
Inventories 546,838 545,006 1,832 Prepaid expenses 174,530 192,996 (18,466) Total current assets \$ 11,471,559 \$ 10,838,751 \$ 632,806 Capital assets: - - - Nondepreciable capital assets 47,282 47,282 - Depreciable capital assets - Net of accumulated depreciation 5,941,094 6,020,253 (79,159) Construction in Progress \$ 6,554,934 \$ 6,639,843 \$ (74,909) Total capital assets \$ 6,554,934 \$ 6,639,843 \$ (74,909) Total capital assets \$ 18,036,493 \$ 17,478,594 \$ 557,899 Liabilities \$ 18,036,493 \$ 17,478,594 \$ 557,899 Liabilities: \$ 18,036,493 \$ 17,478,594 \$ 557,899 Liabilities: \$ 28,720 36,617 292,103 Accounts payable \$ 328,720 36,617 292,103 Payroll and related expenses \$ 784,072 623,786 110,0286 Other Current liabilities \$ 1,846,077 \$ 1,523,434 \$ 322,64	Estimated third-party payor settlements		-		-		-	
Prepaid expenses 174,530 192,996 (18,466) Total current assets \$ 11,471,559 \$ 10,838,751 \$ 632,808 Capital assets: - - - Nondepreciable capital assets 47,282 47,282 - Depreciable capital assets - Net of accumulated depreciation 5,941,094 6,020,253 (79,159) Construction in Progress 5 6,64,934 \$ 6,629,843 \$ (74,909) TOTAL ASSETS \$ 18,036,493 \$ 17,478,594 \$ 557,899 Liabilities and Net Position - - - Current liabilities: - - - Accounts payable 228,720 36,617 292,103 Payroll and related expenses 734,072 623,786 110,286 Other Current liabilities - - - Noncurrent liabilities 5 1,846,077 1,523,434 3 22,643 Noncurrent liabilities 1,515,078 1,515,663 (585) Capital lease obligations - Less current portion 15,250) (1,147)	Other		41,377		75,487		(34,110)	
Total current assets \$ 11,471,559 \$ 10,838,751 \$ 632,808 Capital assets: \$ 11,471,559 \$ 10,838,751 \$ 632,808 Nondepreciable capital assets \$ 11,471,559 \$ 10,838,751 \$ 632,808 Depreciable capital assets \$ 17,282 \$ 47,282 \$ - 10,838,751 \$ 632,808 Depreciable capital assets \$ 17,259 \$ 10,838,751 \$ 632,808 Depreciable capital assets \$ 17,282 \$ 47,282 \$ - 10,838,751 \$ 6,632,808 Construction in Progress \$ 5,941,094 \$ 6,020,253 \$ (79,159) Total capital assets \$ 6,564,934 \$ 6,639,843 \$ (74,909) TOTAL ASSETS \$ 18,036,493 \$ 17,478,594 \$ 557,899 Liabilities and Net Position \$ 18,036,493 \$ 17,478,594 \$ 557,899 Current liabilities: \$ 18,036,493 \$ 17,478,594 \$ 557,899 Accounts payable \$ 238,720 \$ 36,617 \$ 292,103 Payroll and related expenses \$ 734,072 \$ 623,786 \$ 110,286 Other Current liabilities \$ 1,846,077 \$ 1,523,434 \$ 322,643 Noncurrent liabilities \$ 1,515,078 \$ 1,515,663 \$ (585) Capital lease obligations - Less current portion \$ (5,250) \$ (1,147) \$ (4,103) Total noncurrent liabilities \$ 3,355,905 \$ 3,037,950 \$ 317,955 Net position: \$ 13,876,057 \$ 13,876,057 \$ - 13,876,057 Invested in capital assets \$ 14,680,58	Inventories		546,838		545,006		1,832	
Capital assets: Anodepreciable capital assets 47,282 47,282 - Depreciable capital assets - Net of accumulated depreciation Construction in Progress 5,941,094 6,020,253 (79,159) Total capital assets 576,558 572,308 4,250 Total capital assets 5 6,564,934 5 6,639,843 5 (74,909) TOTAL ASSETS 5 18,036,493 5 17,478,594 5 557,899 Liabilities and Net Position 5 18,036,493 5 17,478,594 5 557,899 Current liabilities: - - - - - Accounts payable 328,720 36,617 292,103 292,103 Payroll and related expenses 734,072 623,786 110,286 - Other Current liabilities 5 1,846,077 5 1,523,434 5 322,643 Noncurrent liabilities 1,515,078 1,515,663 (585) (585) (585) Long term debt 1,509,828 1,514,516 (4,688)	Prepaid expenses		174,530		192,996		(18,466)	
Nondepreciable capital assets 47,282 47,282 - Depreciable capital assets - Net of accumulated depreciation Construction in Progress 5,941,094 6,020,253 (79,159) Total capital assets 5 6,564,934 5 6,639,843 5 (74,909) TOTAL ASSETS 5 18,036,493 5 17,478,594 5 557,899 Liabilities and Net Position 328,720 36,617 292,103 Payroll and related expenses 734,072 623,786 110,286 Other Current liabilities 5 1,846,077 5 1,523,434 5 322,643 Noncurrent liabilities: 1,515,078 1,515,663 (585) (585) Capital lease obligations - Less current portion (5,250) (1,147) (4,103) Total noncurrent liabilities 3,355,905 5 3,037,950 5 317,955 Net position: Invested in capital assets 13,876,057 13,876,057 - - Invested in capital assets 5 14,680,588 5 14,440,644 5<	Total current assets	\$	11,471,559	\$	10,838,751	s	632,808	
Depreciable capital assets - Net of accumulated depreciation Construction in Progress 5,941,094 6,020,253 (79,159) Construction in Progress 576,558 572,308 4,250 Total capital assets 5 6,664,934 5 6,639,843 5 (74,909) TOTAL ASSETS 5 18,036,493 5 17,478,594 5 557,899 Liabilities and Net Position 5 328,720 36,617 292,103 292,103 Payroll and related expenses 734,072 623,786 110,286 179,746) Total current liabilities 5 1,846,077 5 1,523,434 5 322,643 Noncurrent liabilities: 1,515,078 1,515,663 (585) (585) Long term debt 1,515,078 1,515,663 (585) Capital lease obligations - Less current portion (5,250) (1,147) (4,103) Total noncurrent liabilities 5 3,355,905 5 3,037,950 5 317,955 Net position: 13,876,057 13,876,057 - - <td>Capital assets:</td> <td></td> <td></td> <td></td> <td></td> <td></td> <td>-</td>	Capital assets:						-	
Construction in Progress 576,558 572,308 4,250 Total capital assets 5 6,639,843 5 (74,909) TOTAL ASSETS 5 18,036,493 5 17,478,594 5 557,899 Liabilities and Net Position 328,720 36,617 292,103 292,103 Payroll and related expenses 734,072 623,786 110,286 783,285 863,031 (79,746) Total current liabilities 5 1,846,077 5 1,523,434 5 322,643 Noncurrent liabilities: 1,515,078 1,515,663 (585) (585) Capital lease obligations - Less current portion (5,250) (1,147) (4,103) Total liabilities 1,509,828 1,514,516 (4,688) Total liabilities 1,509,828 1,514,516 (4,688) Total noncurrent liabilities 1,509,828 1,514,516 (4,688) Total noncurrent liabilities 1,509,828 1,514,516 (4,688) Net position: 13,876,057 13,876,057 - <td>Nondepreciable capital assets</td> <td></td> <td>47,282</td> <td></td> <td>47,282</td> <td></td> <td>-</td>	Nondepreciable capital assets		47,282		47,282		-	
Total capital assets \$ 6,564,934 \$ 6,639,843 \$ (74,909) TOTAL ASSETS \$ 18,036,493 \$ 17,478,594 \$ 557,899 Liabilities and Net Position \$ 18,036,493 \$ 17,478,594 \$ 557,899 Current liabilities: \$ 18,036,493 \$ 17,478,594 \$ 557,899 Accounts payable \$ 328,720 \$ 36,617 \$ 292,103 Payroll and related expenses 734,072 \$ 623,786 \$ 110,286 Other Current Liabilities 783,285 \$ 863,031 \$ (79,746) Total current liabilities: \$ 1,846,077 \$ 1,523,434 \$ 322,643 Noncurrent liabilities: \$ 1,515,078 \$ 1,515,663 \$ (585) Capital lease obligations - Less current portion \$ 1,515,078 \$ 1,515,663 \$ (585) Total noncurrent liabilities \$ 3,355,905 \$ 3,037,950 \$ 317,955 Net position: \$ 13,876,057 \$ 13,876,057 \$ - Invested in capital assets \$ 14,680,588 \$ 14,440,644 \$ \$ 239,944 Total net position \$ 14,680,588 \$ 14,440,644 \$ \$ 239,944	Depreciable capital assets - Net of accumulated depreciation		5,941,094		6,020,253		(79,159)	
TOTAL ASSETS \$ 18,036,493 \$ 17,478,594 \$ 557,899 Liabilities and Net Position \$ 18,036,493 \$ 17,478,594 \$ 557,899 Current liabilities: \$ 18,036,493 \$ 17,478,594 \$ 557,899 Accounts payable \$ 28,720 \$ 36,617 \$ 292,103 Payroll and related expenses \$ 734,072 \$ 623,786 \$ 110,286 Other Current Liabilities \$ 1,846,077 \$ 1,523,434 \$ 322,643 Noncurrent liabilities: \$ 1,515,078 \$ 1,515,663 \$ (585) Long term debt \$ 1,515,078 \$ 1,515,663 \$ (585) Capital lease obligations - Less current portion \$ 5,250) \$ (1,147) \$ (4,103) Total noncurrent liabilities \$ 3,355,905 \$ 3,037,950 \$ 317,955 Net position: \$ 13,876,057 \$ 13,876,057 \$ - Invested in capital assets \$ 13,876,057 \$ 13,876,057 \$ - Current Year Earnings \$ 14,680,588 \$ 14,440,644 \$ \$ 239,944	Construction in Progress		576,558		572,308		4,250	
Liabilities and Net Position	Total capital assets	\$	6,564,934	s	6,639,843	s	(74,909)	
Current liabilities: - Accounts payable 328,720 36,617 292,103 Payroll and related expenses 734,072 623,786 110,286 Other Current Liabilities 783,285 863,031 (79,746) Total current liabilities: \$ 1,846,077 \$ 1,523,434 \$ 322,643 Noncurrent liabilities: \$ 1,515,078 1,515,663 (585) Capital lease obligations - Less current portion (5,250) (1,147) (4,103) Total noncurrent liabilities 1,509,828 1,514,516 (4,688) Total liabilities \$ 3,355,905 \$ 3,037,950 \$ 317,955 Net position: Invested in capital assets 13,876,057 13,876,057 - Invested in capital assets 13,876,057 13,876,057 - - Current Year Earnings \$ 14,680,588 \$ 14,440,644 \$ 239,944 Total net position \$ 14,680,588 \$ 14,440,644 \$ 239,944	TOTAL ASSETS	s	18,036,493	s	17,478,594	s	557,899	
Accounts payable 328,720 36,617 292,103 Payroll and related expenses 734,072 623,786 110,286 Other Current Liabilities 783,285 863,031 (79,746) Total current liabilities \$ 1,846,077 \$ 1,523,434 \$ 322,643 Noncurrent liabilities: \$ 1,846,077 \$ 1,523,434 \$ 322,643 Long term debt \$ 1,515,078 1,515,663 (585) Capital lease obligations - Less current portion (5,250) (1,147) (4,103) Total noncurrent liabilities \$ 3,355,905 \$ 3,037,950 \$ 317,955 Net position: Invested in capital assets 13,876,057 13,876,057 - Invested in capital assets 13,876,057 13,876,057 - - Current Year Earnings 804,531 564,587 239,944 Total net position \$ 14,680,588 \$ 14,440,644 \$ 239,944	Liabilities and Net Position							
Payroll and related expenses 734,072 623,786 110,286 Other Current Liabilities 783,285 863,031 (79,746) Total current liabilities \$ 1,846,077 \$ 1,523,434 \$ 322,643 Noncurrent liabilities: \$ 1,846,077 \$ 1,515,663 (585) Long term debt \$ 1,515,078 1,515,663 (585) Capital lease obligations - Less current portion \$ (5,250) \$ (1,147) \$ (4,103) Total noncurrent liabilities \$ 3,355,905 \$ 3,037,950 \$ 317,955 Net position: Invested in capital assets \$ 3,355,905 \$ 3,037,950 \$ 317,955 Invested in capital assets \$ 13,876,057 \$ 30,037,950 \$ 317,955 Current Year Earnings \$ 804,531 \$ 564,587 \$ 239,944 Total net position \$ 14,680,588 \$ 14,440,644 \$ 239,944	Current liabilities:						-	
Other Current Liabilities 783,285 863,031 (79,746) Total current liabilities \$ 1,846,077 \$ 1,523,434 \$ 322,643 Noncurrent liabilities: \$ 1,515,078 1,515,663 (585) Capital lease obligations - Less current portion (5,250) (1,147) (4,103) Total noncurrent liabilities 1,509,828 1,514,516 (4,688) Total liabilities \$ 3,355,905 \$ 3,037,950 \$ 317,955 Net position: 13,876,057 13,876,057 - Invested in capital assets 13,876,057 13,876,057 - Current Year Earnings 804,531 564,587 239,944 Total net position \$ 14,680,588 \$ 14,440,644 \$ 239,944	Accounts payable		328,720		36,617		292,103	
Total current liabilities \$ 1,846,077 \$ 1,523,434 \$ 322,643 Noncurrent liabilities: 1,515,078 1,515,663 (585) Long term debt 1,515,078 1,515,663 (585) Capital lease obligations - Less current portion (5,250) (1,147) (4,103) Total noncurrent liabilities 1,509,828 1,514,516 (4,688) Total liabilities \$ 3,355,905 \$ 3,037,950 \$ 317,955 Net position: 13,876,057 13,876,057 - Current Year Earnings Invested in capital assets 13,876,057 13,876,057 - 239,944 Total net position \$ 14,680,588 \$ 14,440,644 \$ 239,944	Payroll and related expenses		734,072		623,786		110,286	
Noncurrent liabilities: 1,515,078 1,515,663 (585) Long term debt 1,515,078 1,515,663 (585) Capital lease obligations - Less current portion (5,250) (1,147) (4,103) Total noncurrent liabilities 1,509,828 1,514,516 (4,688) Total liabilities \$ 3,355,905 \$ 3,037,950 \$ 317,955 Net position: 13,876,057 13,876,057 - Invested in capital assets 13,876,057 564,587 239,944 Total net position \$ 14,680,588 \$ 14,440,644 \$ 239,944	Other Current Liabilities		783,285		863,031		(79,746)	
Long term debt 1,515,078 1,515,663 (585) Capital lease obligations - Less current portion (5,250) (1,147) (4,103) Total noncurrent liabilities 1,509,828 1,514,516 (4,688) Total liabilities \$ 3,355,905 \$ 3,037,950 \$ 317,955 Net position: 13,876,057 13,876,057 - Invested in capital assets 13,876,057 13,876,057 - Current Year Earnings 804,531 564,587 239,944 Total net position \$ 14,680,588 \$ 14,440,644 \$ 239,944	Total current liabilities	\$	1,846,077	s	1,523,434	s	322,643	
Capital lease obligations - Less current portion (5,250) (1,147) (4,103) Total noncurrent liabilities 1,509,828 1,514,516 (4,688) Total liabilities \$ 3,355,905 \$ 3,037,950 \$ 317,955 Net position: 13,876,057 13,876,057 - Invested in capital assets 13,876,057 13,876,057 - Current Year Earnings 804,531 564,587 239,944 Total net position \$ 14,680,588 \$ 14,440,644 \$ 239,944 \$ 239,944	Noncurrent liabilities:							
Total noncurrent liabilities 1,509,828 1,514,516 (4,688) Total liabilities \$ 3,355,905 \$ 3,037,950 \$ 317,955 Net position: 13,876,057 13,876,057 - Invested in capital assets 13,876,057 13,876,057 - Current Year Earnings 804,531 564,587 239,944 Total net position \$ 14,680,588 \$ 14,440,644 \$ 239,944	Long term debt		1,515,078		1,515,663		(585)	
Total liabilities \$ 3,355,905 \$ 3,037,950 \$ 317,955 Net position: Invested in capital assets 13,876,057 13,876,057 - Current Year Earnings 804,531 564,587 239,944 Total net position \$ 14,680,588 \$ 14,440,644 \$ 239,944	Capital lease obligations - Less current portion		(5,250)		(1,147)		(4,103)	
Net position: 13,876,057 13,876,057 - Invested in capital assets 13,876,057 13,876,057 - Current Year Earnings 804,531 564,587 239,944 Total net position \$ 14,680,588 \$ 14,440,644 \$ 239,944	Total noncurrent liabilities		1,509,828		1,514,516		(4,688)	
Invested in capital assets 13,876,057 13,876,057 - Current Year Earnings 804,531 564,587 239,944 Total net position \$ 14,680,588 \$ 14,440,644 \$ 239,944	Total liabilities	\$	3,355,905	s	3,037,950	s	317,955	
Current Year Earnings 804,531 564,587 239,944 Total net position \$ 14,680,588 \$ 14,440,644 \$ 239,944	Net position:							
Total net position \$ 14,680,588 \$ 14,440,644 \$ 239,944	Invested in capital assets		13,876,057		13,876,057		-	
	Current Year Earnings		804,531	1 564,5		239,944		
TOTAL LIABILITIES AND NET POSITION \$ 18,036,493 \$ 17,478,594 \$ 557,900	Total net position	\$	14,680,588	s	14,440,644	s	239,944	
	TOTAL LIABILITIES AND NET POSITION	\$	18,036,493	s	17,478,594	s	557,900	

CEO/CFO-Key Performance Indicators

FINANCE DASHBOARD Ferry County Public Hospital District #1 August 31, 2023

Profitability		YTD	YTD Target	2022
Revenue Deductions % of Gross Revenue	\bigcirc	35%	38%	39%
Salaries % Gross Patient Revenue	•	40%	34%	31%
Benefits % of Salary Expense	\bigcirc	21%	24%	24%
Bad Debt % Gross Patient Revenue	0	0.8%	2.00%	0.59%
Charity % Gross Patient Revenue	0	3.8%	3%	0.27%
Total Salary Expense	0	\$ 7,711,418 \$	7,170,050 \$	7,711,418
Net Income				
Hospital/Clinic and Klondike Hills	0	\$ 804,531 \$	1,580,252 \$	1,633,612
Operating Margin	0	9.00%	7.09%	8.76%
Long-term debt to capitalization				
Cash and Liquidity				
Days Cash on Hand	0	68	78	134
Кеу				
Meets or exceeds budget/target				
Does not meet budget/target expectations by 5% or less				
Does not meet budget/target expectations by greater than 55	%			





